

## MedExpert Care Coordination Total Population Health Quality Medical Management System

2017





MedExpert is a healthcare technology company headquartered in Redwood City, California, that provides an **innovative health delivery** model to health care purchasers and providers.

MedExpert integrates and leverages an advanced technological platform to directly assist members through a spectrum of **total population health** initiatives.

### MISSION STATEMENT



MedExpert's mission is to improve lives through the timely exchange, understanding, and implementation of current, unbiased, and accurate medical and health information.

MedExpert believes that every person, regardless of language, education, or station in life, deserves today's finest medical knowledge delivered in a prompt, honest, clear, and respectful manner.

### WHY MEDEXPERT IS HERE

Provide the Commonwealth of Pennsylvania

A proven innovative solution to reduce Medicaid costs



### ALASKA MEDICAID RESULTS

Alaska's state Medicaid department reported to the National Governor's Association (NGA) a 25% decrease in Emergency Room use and total decrease of 14% in overall expenditures between Baseline Years and Year 1 of MedExpert's services

Parameter	Change (%)	Portion of Total Expenditures Weight (%)
Outpatient	-26.19	18.35
Inpatient	-15.56	17.08
Professional	-21.42	15.70
Pharmacy Claims	0.70	11.13
HCBS Waiver Claims	2.35	7.91
Mental Health	-5.09	7.33
FQHC RFH Tribal Clinics	-14.69	5.38
Transportation Services	-14.99	4.87
Dental	-5.64	3.71
Personal Care Services	-21.11	3.50
Long Term Care	-44.45	2.04
Durable Medical Equipment	-25.21	1.50
Independent Lab and X-ray Services	11.42	0.55
Targeted Case Mgmt School Based Services	-9.07	0.25
Part B UB Crossover	35.13	0.24
Part B Crossover	36.87	0.22
Home Health	-88.82	0.15
Part A Crossover	38.87	0.07
Hospice	18.50	0.04
Financial Transaction	0.0	0.0

### MEDEXPERT MCO-ENVIRONMENT RESULTS



#### UnitedHealthcare MedExpert Performance Results

HCE — MI Review of the MedExpert Pilot
Table 1: Utilization Trends for MedExpert Pilot

Year to Year Comparison Results from MedExpert

May 2014 – February 2015 [1]	Pilot Markets [2]	
Acute Inpatient Admissions	-17.40%	
SNF Inpatient Admissions	-17.90%	
ER Visits	-2.20%	
Outpatient Surgery Visits	-15.00%	
Primary Physician Visits	-1.80%	
Specialist Visits	-2.50%	
RX Scripts	-4.30%	

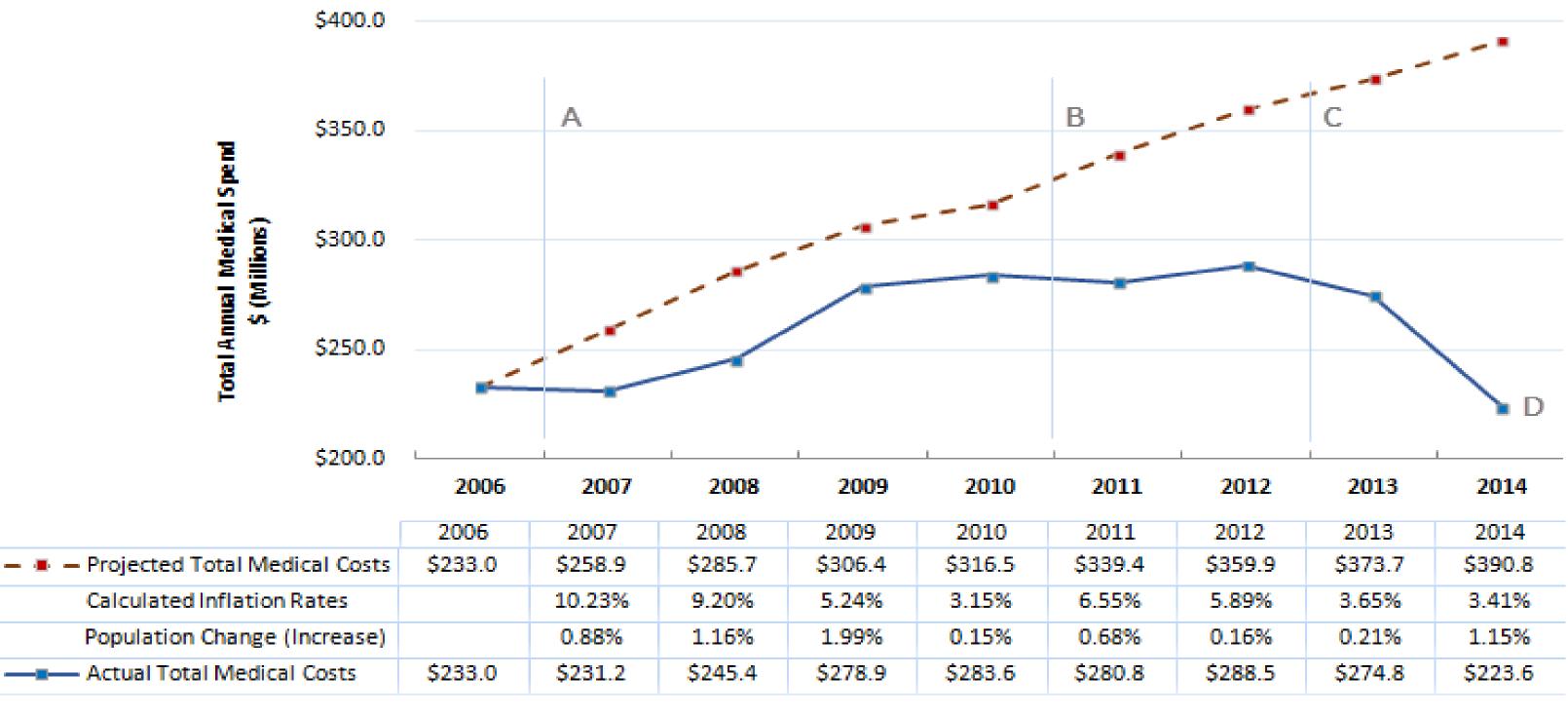
[1] Claims incurred through February 28, 2014 and paid through April 5, 2015. No completion factors applied.

[2] Measurement period compared difference between May 2013-Feb 2014 compared to pilot period of May 2014 to Feb 2015 in 10 HCE UHC Medicare markets. Total population of markets, 144,456 beneficiaries.

### MEDEXPERT TAFT-HARTLEY RESULTS

#### Total Population MedExpert QMMS Trend Report From Base Year 2006 to 2014 Comparison of Actual to Projected Total Medical Costs

All Medical Costs Included (Purchaser Pay, Deductible & CoPays) No Removal of Catastrophic Costs

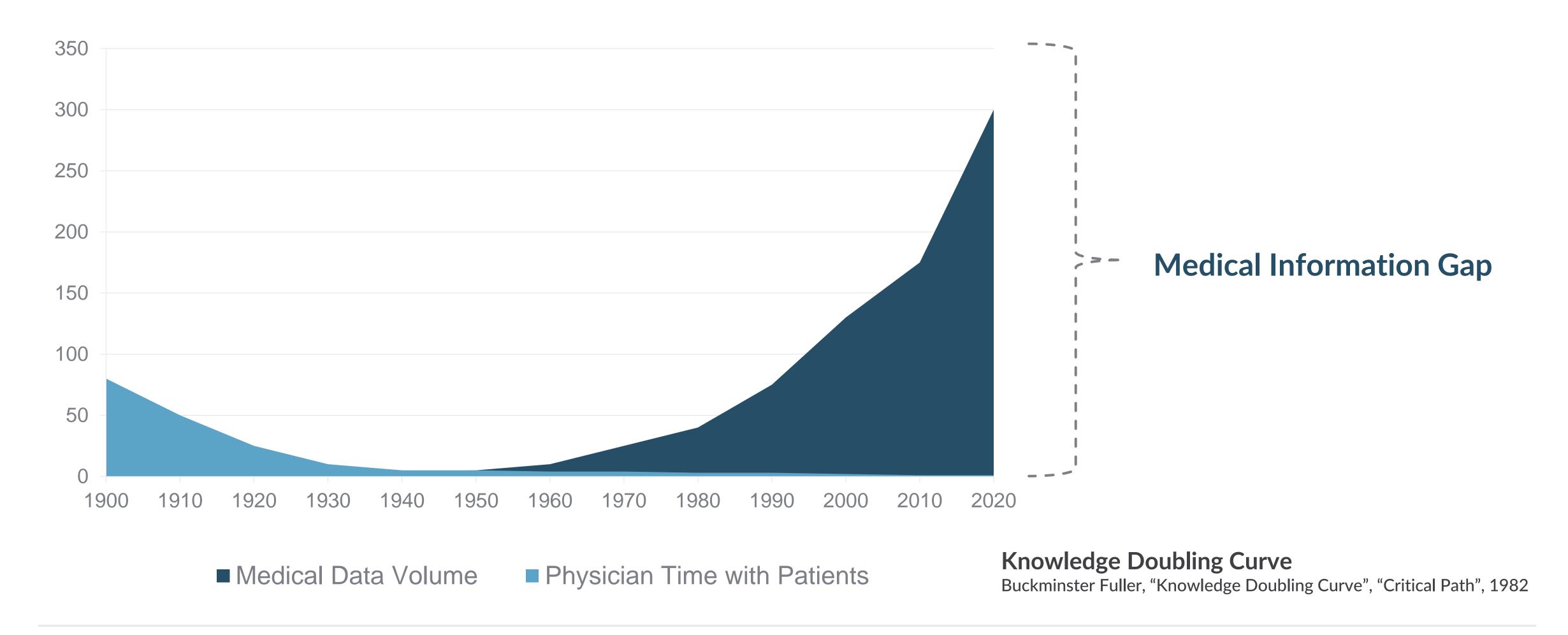


- [A] MedExpert provides decision support services only (IMDS)
- [B] Addition of MedExpert's health risk questionnaire (HRQ) along with benefit design changes
- [C] Addition of MedExpert's biometric (Healthy Measures) program along with benefit design changes
- [D] Independent evaluator from CMMI project assesses high health status of 2014 population

### WHY MEDEXPERT EXISTS



### KNOWLEDGE DOUBLING CURVE LEADS TO A PROFOUND INFORMATION GAP

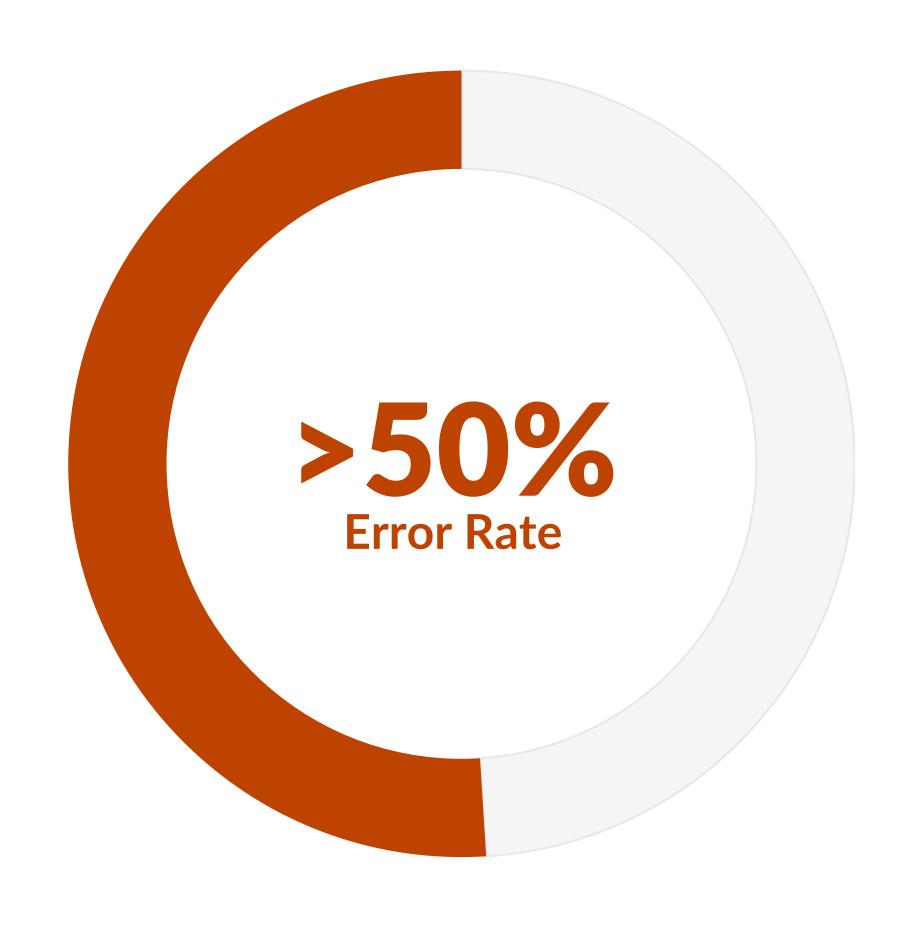


### CONSEQUENCE FROM THE INFORMATION GAP AND LAG IN DISSEMINATION

### >50% Error rate in all healthcare decisions

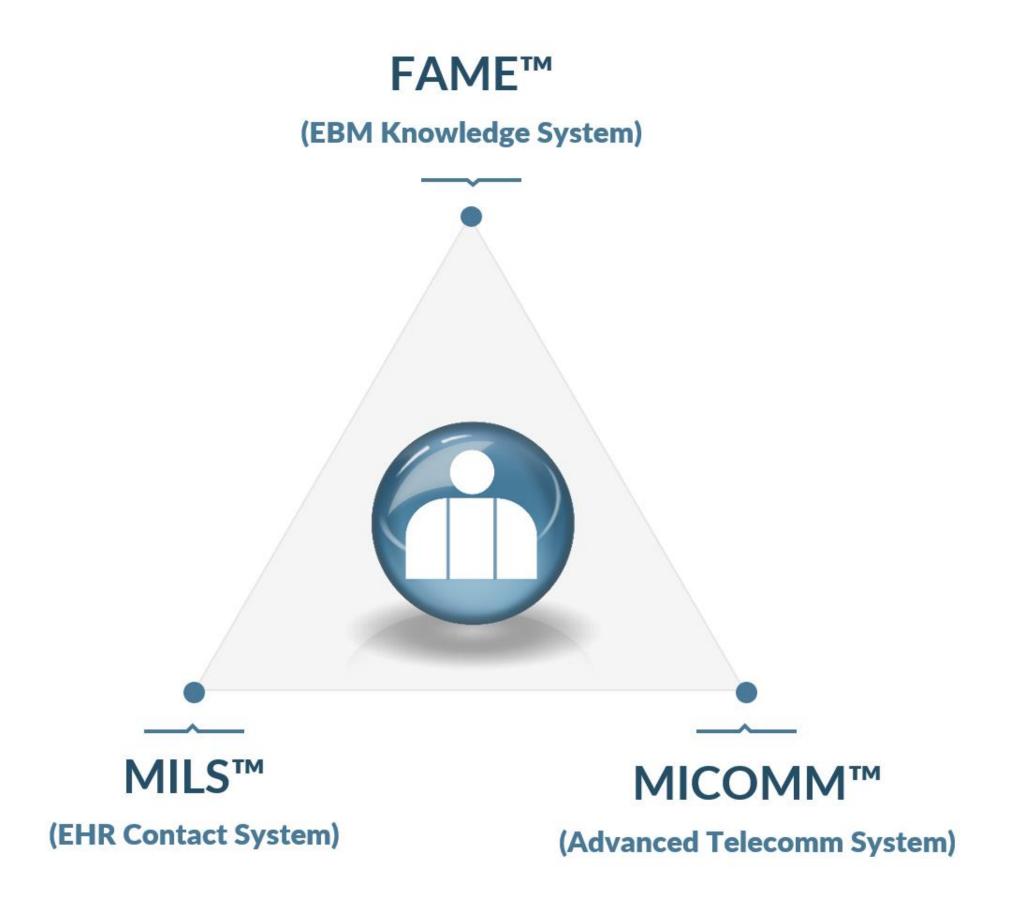
Studies - 2004, RAND; 2008, 2009 PricewaterhouseCoopers, LLC

More than half of healthcare services and procedures are inappropriate, unnecessary or wasteful



### MEDEXPERT ENGINEERED A SOLUTION

### AN ADVANCED TECHNOLOGY PLATFORM TO DELIVER AN EVIDENCE -BASED MEDICAL SYSTEM

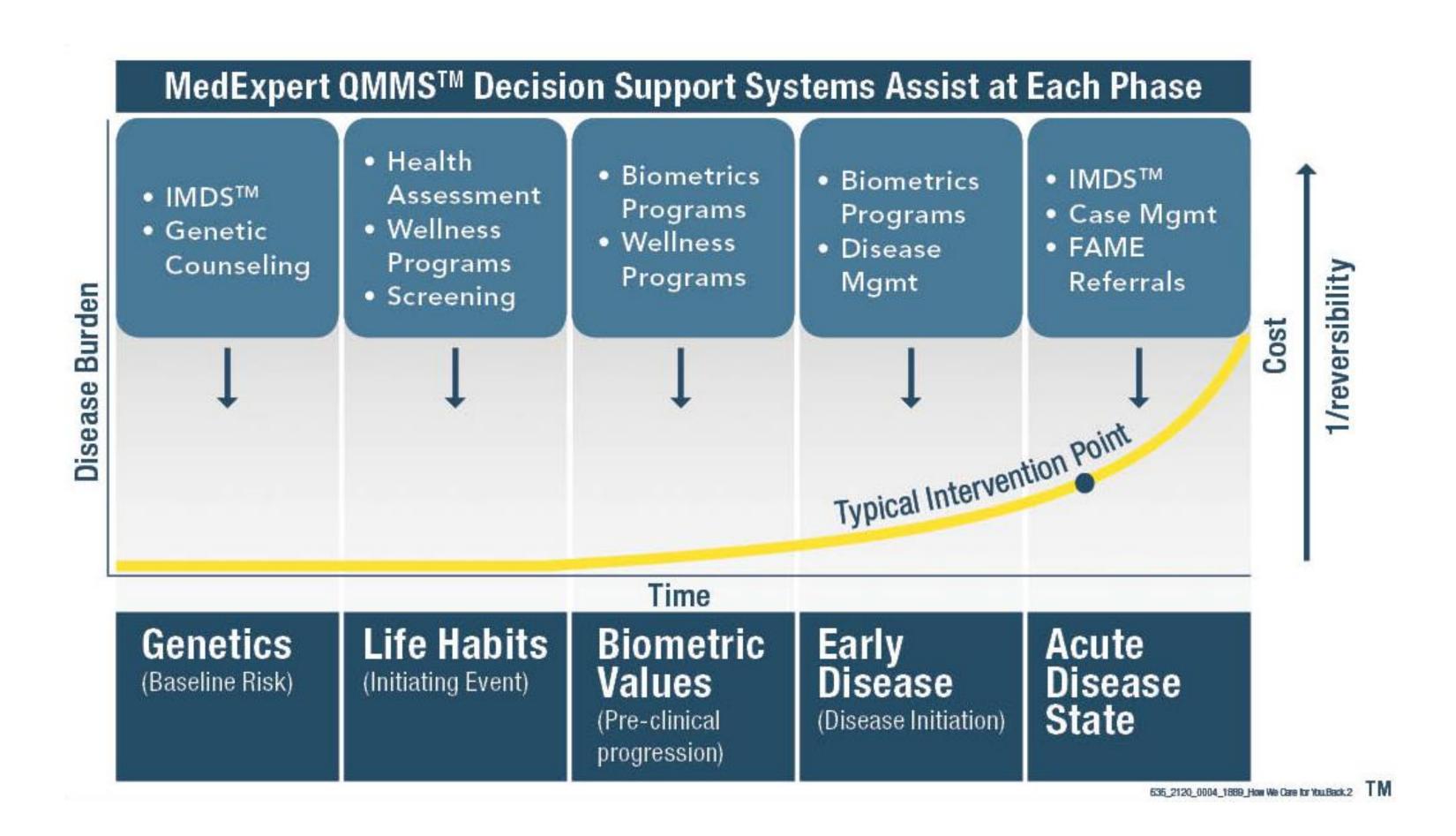


### REACHING YOUR MEMBERS EVERY MONTH

### **Advanced Telecommunication System**



### QUALITY MEDICAL MANAGEMENT SYSTEM



MedExpert's Quality Medical Management System (QMMS™) is a fully integrated patient-centered population health solution providing:

- Care Coordination
- Decision Support
  - Health Management
- (Informed™ DM, CM, UM2.0)
- Wellness & Assessment Programs
- Patients Navigation & Advocacy
- Biometric & Screening Programs
- Data Integrated, Management &
- Reporting

### WHY MEDEXPERT WORKS

- 1. No one wants two surgeries if one is right;
- 2. No one wants one surgery if none is right;
- 3. No one wants to be on 10 medications, if 3 is appropriate; and
- 4. A growing trend is more and more people do not want to go to a medical office or clinic if they can solve their problem at home.



# Implementation Schedule Less than 30 Days to Start Full Population 90 days

### Reference

- "When Evidence Says 'No' But Doctors Say 'Yes'", February 22, 2017 (ref.)
- Congressional Budget Office (CBO), "Lessons from Medicare's Demonstration Projects on Disease Management and Care Coordination"



